





Elmer Picture Book Series

2019 will mark the 30th anniversary of Elmer, the first book published about the patchwork **elephant**. Written and illustrated by David McKee and published by Andersen Press UK (distributed in the US by Lerner Publishing), the series features more than 30 picture books and has sold more than 8 million copies in 50 languages worldwide.

Elmer Day

In the very first book about this beloved character, the patchwork elephant tries to hide his vibrant patterns. Elmer's friends reassure him that they love him because of his unique qualities, and not in spite of them. In celebration of Elmer's appearance, the other elephants paint themselves with colors and patterns and hold a parade. This parade marked the very first Elmer Day.

Libraries, schools, bookstores, and community groups all over the world celebrate Elmer Day with patchwork crafts, games, and, of course, parades. Follow international events under the hashtag #ElmerDay.

The release of David McKee's **Elmer's Special Day** revisits Elmer Day. This time, Elmer realizes that the other jungle animals have been left out of the celebration. Elmer declares, "everyone means everyone" when it comes to Elmer Day. The message invites children to consider who they might be including and not including in their own play and friendships.

Create an Elmer Day Celebration

Honoring the themes of kindness, diversity, inclusion, and friendship, explore these event and classroom materials! Visit http://bit.ly/ElmerDayUS for free downloads of:

Event Materials

Event Tips Press Release Event Poster Display Poster Event Pennants

Classroom Activities

Kindness Celebration Celebratory Assembly Lesson Plans

Craft Projects

Coloring Sheets
Elephant Mask
Elmer Ears
Elephant Garland
Milk Bottle Elmer
Paper Plate Elmer

Games

Dice Game Hide & Seek Game Pin the Trunk on Elmer

"everyone means everyone"

—Elmer's Special Day





ELMER Discover More Stories!



Featured Hardcovers

Elmer's Special Day 9780761351542

Perfect for Elmer Day celebrations and classroom conversations about inclusion. Elmer invites all of the animals in the jungle to express their creativity and join the parade with the declaration that, "everyone means everyone."

Elmer and Aunt Zelda 9781512439458 Elmer and the Birthday Quake 9781467711173

Consider these picture books for intergenerational and grandparent events and classroom explorations. In the jungle, Elmer and the elephants always honor their elders.

Elmer and the Race 9781512416244

Is your classroom getting too competitive or worried about outcomes? Explore how any child can "win" the race with this read aloud. Consider creating special awards for every child in your classroom just like Elmer does.

Elmer and the Monster 9781467742009

A silly read aloud for story hour or for any child who might be a little afraid of monsters. The monster? It's just Bloo-Bloo, and he will teach your readers how to ROAR!

Elmer and the Tune 9781512481242

This a fun read aloud for an Elmer-themed birthday party as it ends with a round of the "Happy Birthday" song! Use the crafts and games available at bit.ly/ElmerDayUS to create a birthday party that an elephant (or child) will not forget.

Elmer and the Whales 9781467734530

This picture book offers an opportunity for a treasure hunt through a bookstore or library. Can your readers go on a journey to find the non-fiction whale books just as Elmer journeys down the river to the sea to encounter whales?


Other Great Elmer Hardcovers


Elmer and Butterfly	9781467763264
Elmer and Grandpa Eldo	9781512405699
Elmer and Rose	9780761354932
Elmer and Snake	9781467720335
Elmer and Super El	9780761389897
Elmer and the Big Bird	9781467703192
Elmer and the Flood	9781467793124
Elmer and the Hippos	9780761364429
Elmer and the Rainbow	9780761374107
Elmer's Christmas	9780761380887

Board Books

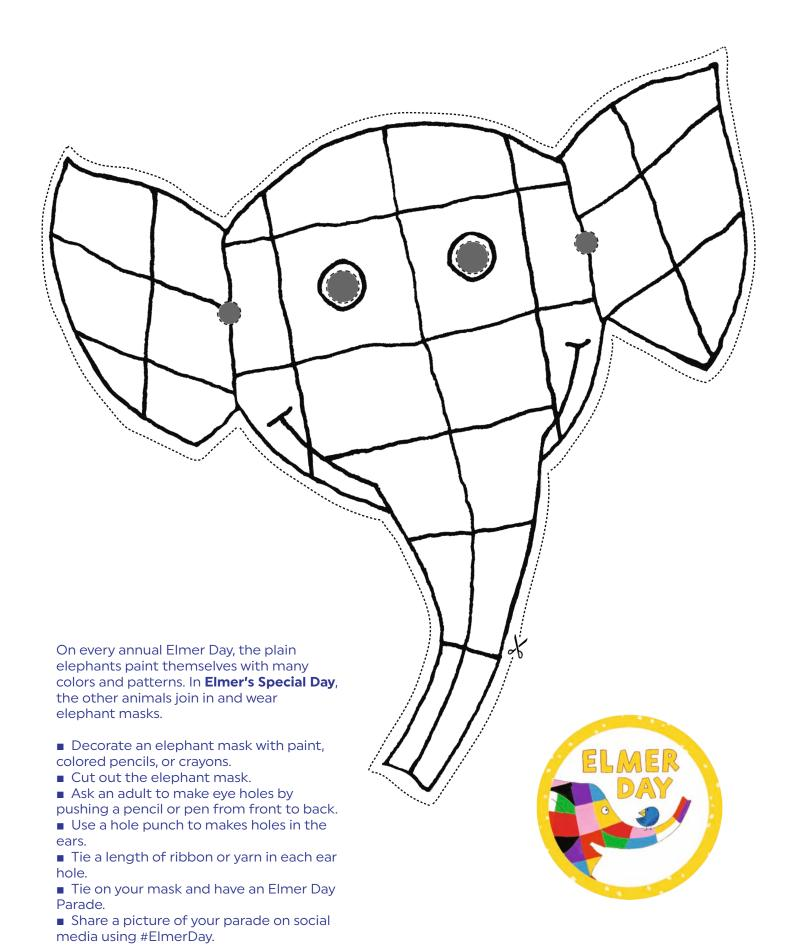
Elmer's First Counting Book 9780761389996

Elmer's Opposites 9780761389989

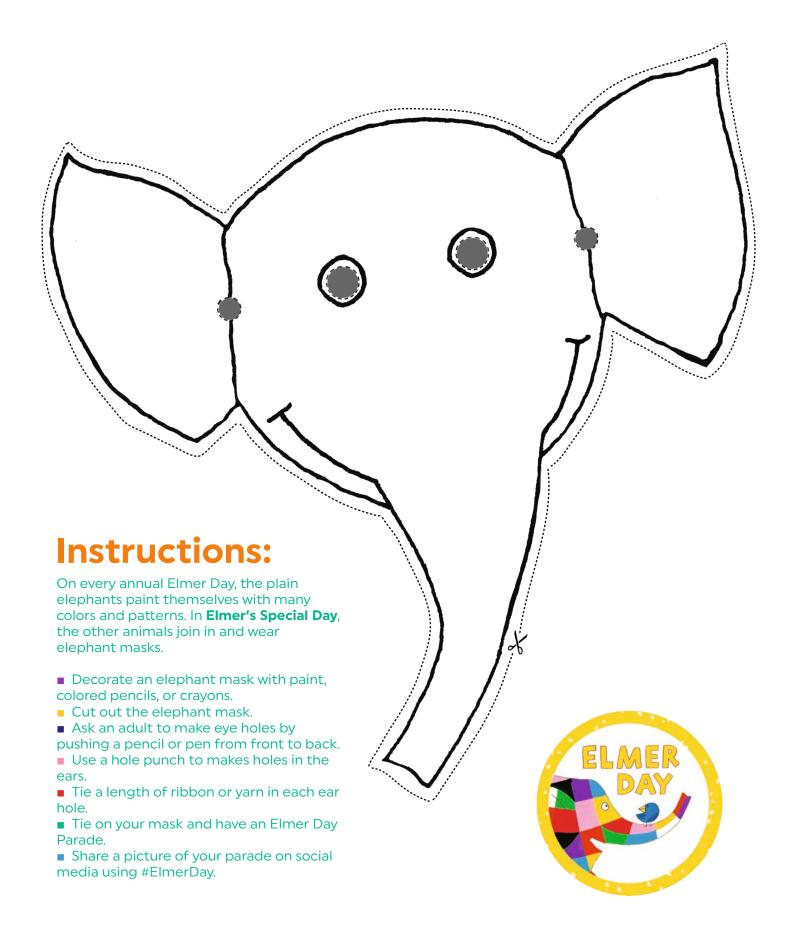




Make your own ELMER mask!



Make your own ELMER mask!




Make your own ELMER ears!

You can be just like Elmer with these colorful, patchwork ears!

You will need:

- Card stock
- A pencil
- Colored pencils or crayons
- Glue or clear tape
- Scissors (We recommend a grown-up does the cutting out!)
- Elmer ear template



Instructions:

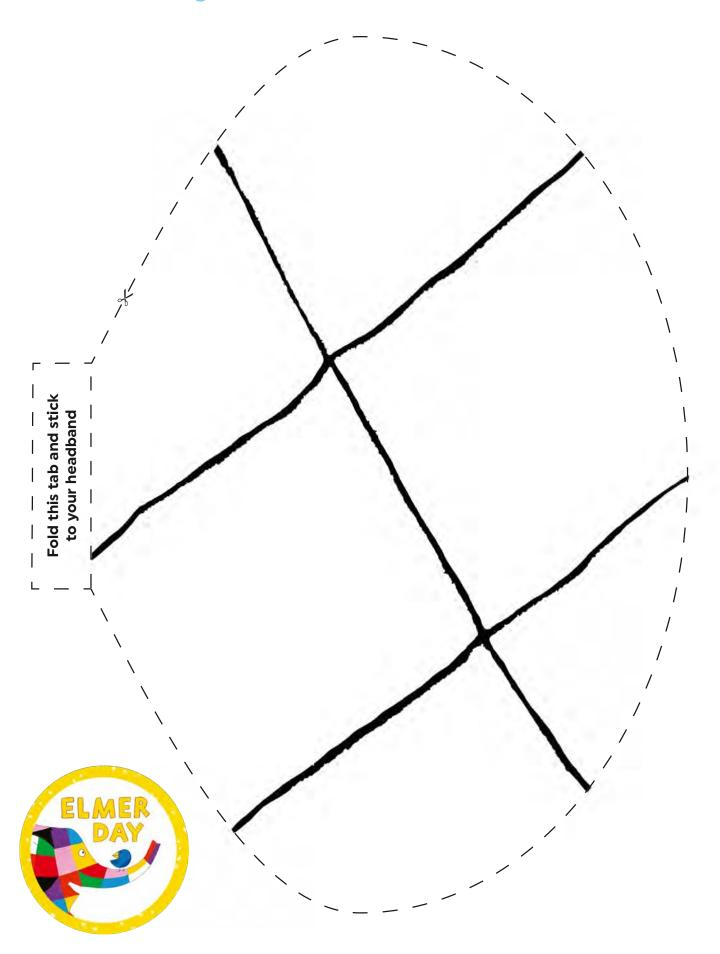
Cut a strip of card stock to wrap around your head and sit like a crown. Stick the ends of your headband together.

Top Tip:
You could try
using colored
tissue paper for

the patches!

- Cut out the ear template (enclosed in this pack) and draw around it twice onto card stock, then cut out the two ears.
 - Draw patches onto the ears and color them in using bright colors.
 - 🏿 Fold the tab on the ears and apply glue or clear tape.
 - Stick the ears to either side of the headband.
 - Share pictures of your patchwork creation on Twitter and Facebook using #ElmerDay.


Make your own ELMER ears!





- Copy this activity sheet multiple times onto card stock and cut out the elephant and ear templates.
- Punch holes where indicated.
- Decorate your elephant and ear cut-out using paint, colored pencils, or crayons. Try making your designs as colorful as possible; you can find inspiration in **Elmer's Special Day**.
- Make Fold the ears along the tab and glue onto each elephant shape.






Make a milk bottle **ELMER!**

Create a whole herd of Elmers out of plastic milk bottles...

You will need:

- A plastic milk bottle (remove the lid and label and wash out the inside)
- Lots of colorful tissue paper cut into squares
- White glue
- Scissors
- Googly eyes
- Card stock
- A grown-up
- Elmer Ear template







Instructions:

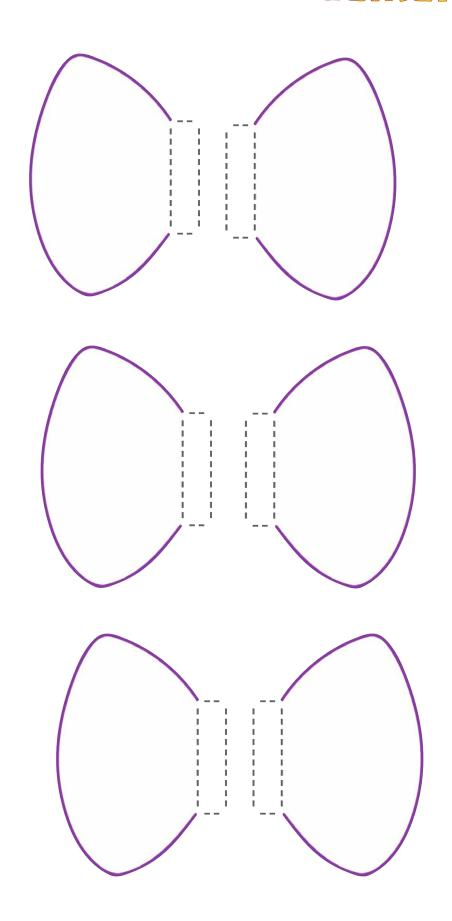
Ask a grown-up to cut off the bottom of the bottle to create Elmer's legs and trunk, and cut out Elmer's ears using ear templates from the next page on card stock.

Top Tip:


To use paint on your elephant, mix white glue with ready

- Cover the surface of the bottle with white glue and then stick tissue paper squares all over the elephant in an Elmer patchwork style.
 - Cover the ear templates with patchwork or other designs and attach the ear to Elmer's head.
 - Once your elephant is complete, give it another coat of white glue or varnish.
 - Finally, add some eyes (we've added googly eyes but you can make your own with paper and pens).
 - Share a picture of your herd on social media using #ElmerDay.

Make a milk bottle **ELMER!**



Make a milk bottle **ELMER!**



Make an ELMER paper plate mask!

Make this Elmer mask for your Elmer Day parade or wall display.

You will need:

- 2 paper plates
- White card stock
- Squares of colored tissue paper
- Glue
- Scissors
- Googly eyes



Top Tip:You could make

Elmer's trunk by

decorating toilet paper

tubes with tissue paper squares and stringing

them together.

Instructions:

- Cut one paper plate in half and stick the two pieces onto another plate to make Elmer's ears.
- Cut out a trunk shape from the white card stock and stick it onto Elmer's face.
- Decorate your mask by sticking colorful tissue paper squares in a patchwork pattern, or an Elmer's Day pattern of your own design.
 - Add Elmer's eyes to the mask (we've used googly eyes, but you could make your own with paper and pens).
 - Share a picture of your mask on social media using #ElmerDay.